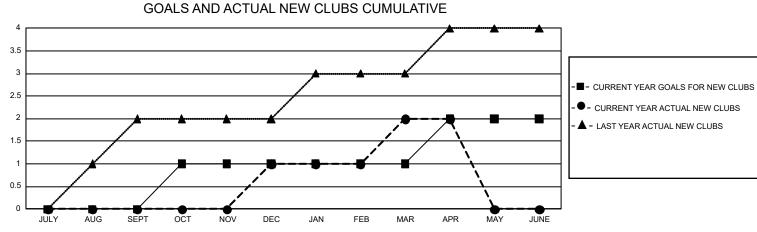



GMT MONTHLY MEMBERSHIP PROGRESS REPORT

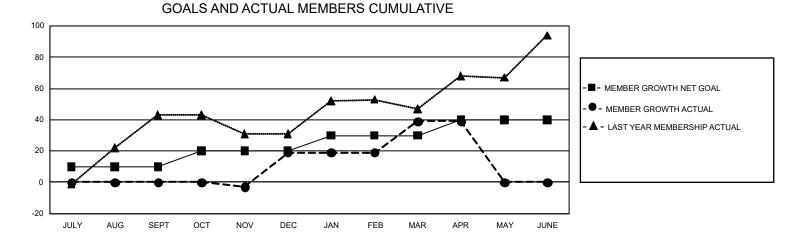
GMT Constitutional Area 4, Group G

REPORT DOES NOT INCLUDE CLUBS IN UNDISTRICTED AREAS.

Clubs				Members			
	RESULTS FOR 2019-2020 RESULTS FOR 2019-2020						
QUARTER	NEW CLUB GOAL	NEW CLUBS	DROPPED CLUBS	QUARTER MEME	BER GROWTH NET GOAL	MEMBER GROWTH ACTUAL	DROPPED MEMBERS ACTUAL (including transfers)
JULY/AUG/SEPT	0	0	0	JULY/AUG/SEPT	30	0	0
OCT/NOV/DEC	3	1	0	OCT/NOV/DEC	30	22	3
JAN/FEB/MAR	0	1	0	JAN/FEB/MAR	30	20	0
APR/MAY/JUNE	3	0	0	APR/MAY/JUNE	30	0	0







2 CLUBS OF 25 ADDED 1 OR MORE NEW MEMBERS	GENDER DISTRIBUTION		
	MALE	226 (37.92%)	
	FEMALE	370 (62.08%)	
	TOTAL FAMILY UNIT MEMBERS		304
MEMBERSHIP DATA	FAMILY MEMBERS PAYING HALF DUES 2		
	NEW MEMBERS	NEW MEMBERS MALE FEMALE	NEW MEMBERS MALE 226 (37.92%) FEMALE 370 (62.08%) CLICK HERE FOR CUMULATIVE TOTAL FAMILY UNIT MEMBERS MEMBERSHIP DATA TOTAL FAMILY UNIT MEMBERS